

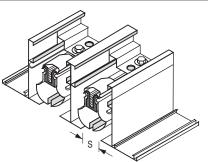
LINEAR SLOT DIFFUSERSEXTRUDED ALUMINUM

MODEL SERIES: 5000

FRAME TYPES J, KA, K1, K2, M, N

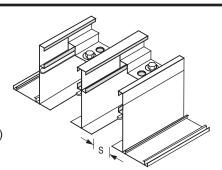
Supply Model

- 5050 (S = 1/2" [13] slot)
- **□** 5075
 - (S = 3/4" (19] slot)
- **5010**
- (S = 1" [25] slot)
- 5015
- (S = 1 1/2" [38] slot)



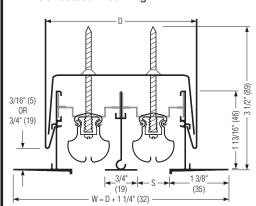
Return Model

- 5050R (S = 1/2" [13] slot)
- 5075R (S = 3/4" [19] slot)
- **□** 5010R
- (S = 1" [25] slot)
- 5015R (S = 1 1/2" [38] slot)



☐ Type J

Tape & Spackle Frame / Concealed Mounting

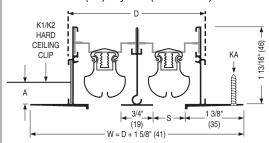


□ Type KA

Tape & Spackle Frame / Countersunk screw holes (both sides)

☐ Types K1, K2

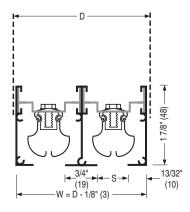
Tape & Spackle Frame / Hard Ceiling Clip for 1/2" (13) or 5/8" (16) drywall (both sides)



Туре	Α	Hard Clip
K1	1/2" (13)	HC5
K2	5/8" (16)	HC1

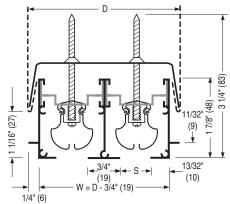
☐ Type M

Flush Frame / Duct Mounting



☐ Type N

Spline Frame Ceiling / Concealed Mounting



FINISH:

Type J, KA, K1 and K2:

- ☐ MI Mill outer frame with Appliance White center tees (standard)
- ☐ SP Special _____

All with black pattern controllers Type M and N:

- AW Appliance White (standard)
- ☐ SP Special _____

All with black pattern controllers

NOTES

- Material: Extruded aluminum frame. Corrosion-resistant steel pattern controllers.
- The volume and direction of the discharge air can be adjusted by moving the pattern controllers.
- Model 5000R return and the Model 5000 supply diffusers are identical except for the pattern controllers.
- 4. Greater than 6 foot (1829) lengths are supplied in multiple sections.
- The maximum length of the pattern controller is 36" (914). Diffusers longer than 36" (914) are provided with multiple pattern controller sections.
- Alignment strips on the frames and sub-frames provide superior, positive aligning.
- 7. Available with 1 to 10 slots.
- 8. Standard lengths of diffuser sections are 1, 2, 3, 4, 5 and 6 ft (305, 610, 914, 1219, 1524 and 1829).

SCHEDULE TYPE:	Dimensions are in inches (mm)				
PROJECT:	Dimensions are in inches (mm).				
ENGINEER:	DATE	B SERIES	SUPERSEDES	DRAWING NO.	
CONTRACTOR:	11 - 6 - 18	5000	9 - 6 - 17	5000-3A	