

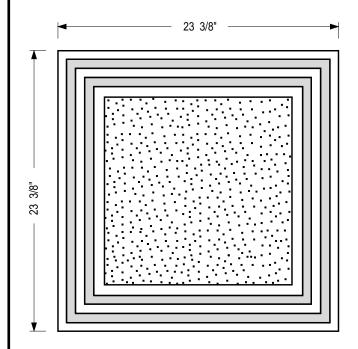
ARCHITECTURAL CEILING TILE SLOT DIFFUSER

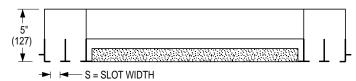
RETURN • 24" x 24" MODULE

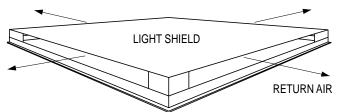
MODELS: 5075R CTD-F 3/4" SLOT

5010R CTD-F 1" SLOT

FOR "FINELINE®" TYPE AND NARROW REGRESSED T-BAR CEILINGS







MODEL TYPE:

- ☐ 5075R CTD-F 3/4" SLOT
- ☐ 5010R CTD-F 1" SLOT

NO. OF SLOTS:

- ☐ 1 SLOT ☐ 3 SLOT
- ☐ 2 SLOT ☐ 4 SLOT

OPTIONS:

■ SP Special Paint Finish _____.

	CEILING TILE CUTTING DIMENSION SLOT WIDTHS (S)			
NO. OF				
SLOTS	3/4"	1"		
1	20 1/8 x 20 1/8	19 5/8 x 19 5/8		
2	17 1/8 x 17 1/8	16 1/8 x 16 1/8		
3	14 1/8 x 14 1/8	12 5/8 x 12 5/8		
4	11 1/8 x 11 1/8	9 1/8 x 9 1/8		

NOTES:

- The Nailor 5000 CTD-F Series has been designed with the architect in mind to provide an unobtrusive high performance ceiling diffuser that utilizes a center ceiling tile matching the surrounding ceiling system.
- The Nailor 5000R CTD-F Series has been designed as a matching return to compliment the supply diffuser. The unit is similar in design but minus pattern controllers. For ductless plenum return applications, the 5000R CTD-F incorporates a light shield to block out light and prevent see-through.
- The 5000R CTD-F Series is designed for use with "Donn Fineline" and "Chicago Ultraline 3500/3600" type narrow regressed T-bar ceiling systems.
- 4. MATERIAL: Extruded aluminum face with staked and welded mitered corners. Steel pattern controllers and light shield. Light shield is easily removable for installation of ceiling tile (by others).
- 5. FINISH: AW Appliance white face. Interior of light shield is painted flat black.

FINELINE® is a registered trademark of USG Interiors Inc.

SCHEDULE TYPE:	Dimensions are in inches (mm).			
PROJECT:	Difficusions are in findles (fillif).			
ENGINEER:	DATE	B SERIES	SUPERSEDES	DRAWING NO.
CONTRACTOR:	10 - 13 - 09	5000	31 - 8 - 00R	5000R-CTDF