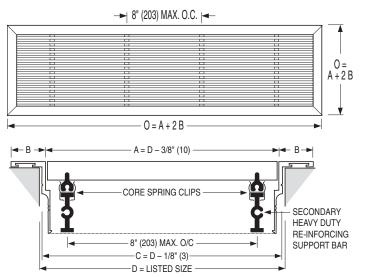


DISPLACEMENT LINEAR FLOOR DIFFUSER

Core Selection:

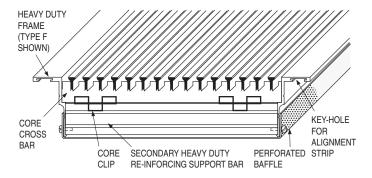
1-WAY OR 2-WAY DISCHARGE ALUMINUM • REMOVABLE CORE

MODEL: DLFD



Dimensional Data:

Model DLFD (L x W):		
Minimum	Maximum	
Single Section	Single Section	Multiple Section
12 x 6 (305 x 152)	72 x 12 (1829 x 305)	Unlimited



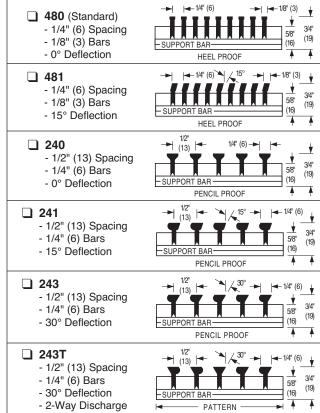
DESCRIPTION:

- 1. Material: Heavy duty aluminum construction.
- 2. Designed for raised floor installations, floor cavity or sill top.
- 3. Heavy duty linear bar face with integral perforated equalization baffle available in a 1-way or 2-way discharge air pattern ensures an even distribution of low velocity supply air.
- 4. End caps are staked, welded and mitered.
- 5. Heavy duty core is removable, supplied with core spring clips as standard and reinforced with additional cross-bar support.
- 6. Spacing does not exceed 8" (203) centers.
- 7. Standard finish is AW Appliance White. Optional finishes are available.

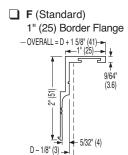
OPTION:

SCHEDULE TYPE:

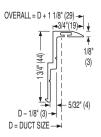
DV Directional Vanes. Fully adjustable.



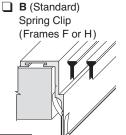
Frame Selection:



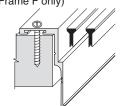
☐ **H** (Optional) 3/4" (19) Beveled Border Flange



Fastening Selection:



■ A (Optional) #8 Countersunk Screw Holes (Frame F only)



Dimensions are in inches (mm).

PROJECT: ENGINEER: DATE **B SERIES** SUPERSEDES DRAWING NO. **CONTRACTOR:** 1 - 18 - 18 DLF NEW **DLFD**