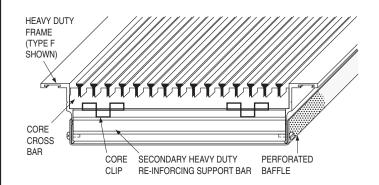
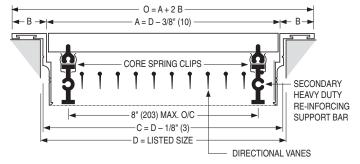


DISPLACEMENT LINEAR FLOOR GRILLE

SQUARE 1-WAY OR 2-WAY DISCHARGE ALUMINUM • REMOVABLE CORE

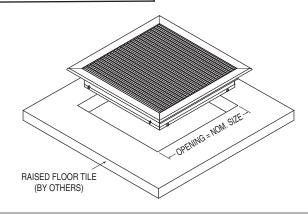
MODEL: DLFG





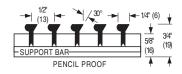
Dimensional Data:

Model DLFG (W x H): 10 1/2 x 10 1/2 (267 x 267)only

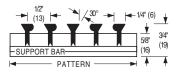


Core Selection:

- □ 243
 - 1/2" (13) Spacing
 - 1/4" (6) Bars
 - 30° Deflection



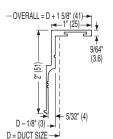
- ☐ 243T
 - 1/2" (13) Spacing
 - 1/4" (6) Bars
 - 30° Deflection
 - 2-Way Discharge



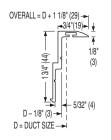
Frame Selection:

☐ **F** (Standard)

1" (25) Border Flange

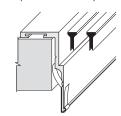


■ H (Optional) 3/4" (19) Beveled Border Flange

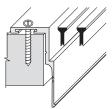


Fastening Selection:

☐ **B** (Standard) Spring Clip (Frames F or H)



■ A (Optional) #8 Countersunk Screw Holes (Frame F only)



DESCRIPTION:

- 1. Material: Heavy duty aluminum construction.
- 2. Designed for raised floor installations. Ideally suited for localized low air volume cooling and ventilation requirements when integrated with an underfloor air distribution (UFAD)
- 3. Heavy duty linear bar face with integral perforated equalization baffle available in a 1-way or 2-way discharge air pattern ensures an even distribution of low velocity supply air along the floor with minimal turbulence or induction room air.
- Mitered corners are staked and welded.
- 5. Heavy duty core is removable, supplied with core spring clips as standard and reinforced with additional cross-bar support.
- 6. Adjustable DV Directional Vanes.
- 7. Finish:

AW Appliance White (standard)

GRT Gray Textured

BKT Black Textured

Special (custom color by architect)

SCHEDULE TYPE: Dimensions are in inches (mm). **PROJECT:** SUPERSEDES DRAWING NO. **ENGINEER:** DATE **B SERIES CONTRACTOR:** 1 - 18 - 18 **DLF** NEW **DLFG**