

MULTI-BLADE LOW LEAKAGE FIRE DAMPER

INSTALLATION, OPERATION AND MAINTENANCE INSTRUCTIONS VERTICAL OR HORIZONTAL MOUNT

MODELS 1201-MDG AND 1201-MDS

QUALIFICATIONS:

International Maritime Organization Fire Test Procedures Code USCG Type Approval A-60. Approval Number 164.139/8/0.

European Wheel Mark

1408/05.

Southwest Research Institute Test report No. 01.10933.01.701.

MINIMUM SIZE: Vertical or Horizontal mount: 8" x 8" (200 x 200).

MAXIMUM SIZE: Single Section

Vertical or Horizontal mount: 36" x 36" (915 x 915).

Multiple Section Assembly

Vertical or Horizontal mount: 72" x 36" (1830 x 915).

Nailor's Model 1201-MDG (galvanized), and 1201-MDS (stainless steel) marine fire dampers have been tested for 60 minutes, in both a Class A bulkhead and Class A deck, in accordance with the International Maritime Organization's Fire Test Procedure (FTP). Dampers are required by FTP to be welded or bolted to the ductwork (coaming) as described below, and that the ductwork (coaming) be insulated as described below. See Figures 1 and 2 below.

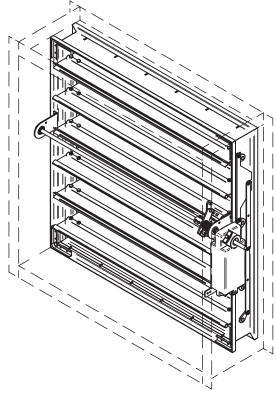
The ductwork (coaming) must be insulated on the damper side a minimum of 6" (152 mm) and also on the non-damper side a minimum of 18" (457 mm), using any A60 rated U.S. Coast Guard approved insulation. Install the insulation with 0.106" (2.7 mm) steel pins and 1.12" x 1.24" x 0.4" (28 mm x 31 mm x 10 mm) steel clips.

Either 3/8" (9.5 mm) by 1" (25 mm) long bolts, or welding may be used to attach damper to ductwork (coaming). Whether bolts or welding are used, the fasteners should be placed on 6" (152 mm) centers, and no more than 2" (51 mm) from corners.

Available pneumatic actuators: 331-2961 and 331-4826.

Available electric actuators: MS4120F, MS4620F, MS8120F, MS4x09F, or MS8x09F.

See installation instructions for each actuator.



Shown with an electric actuator and RH mounting. Pneumatic actuators, hand locking quadrant and LH mounting are available.

18" (457)

6" (152)

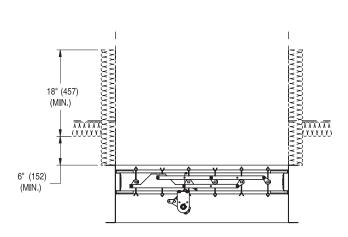


Fig. 1: Horizontal damper mount

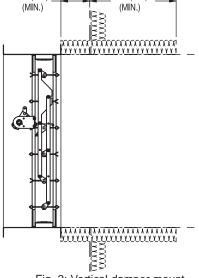


Fig. 2: Vertical damper mount

Page 1 of 2 Dimensions are in inches (mm).



Houston, Texas Tel: 281-590-1172 Fax: 281-590-3086 **Las Vegas, Nevada** Tel: 702-648-5400 Fax: 702-638-0400 **Toronto, Canada** Tel: 416-744-3300 Fax: 416-744-3360 **Calgary, Canada** Tel: 403-279-8619 Fax: 403-279-5035

Page 2.017

9/06 IOM-MMBFDINST(A)