

VAV LINEAR FLOOR DIFFUSERS WITH ACTUATOR

UNDERFLOOR AIR DISTRIBUTION SYSTEMS VAV • COOLING ONLY • NON-DUCTED

MODEL: NLD-VC

DESCRIPTION:

The Nailor NLD Linear Floor Diffusers are designed for use in raised access floor air distribution systems. High quality, heavy duty, extruded aluminum linear grilles are featured providing an architecturally appealing face design that compliments contemporary decor. Heavy gage steel plenums incorporate a large dust/dirt collection area that catches anything that might fall through the diffuser face.

Model NLD-VC provides variable air volume cooling only control for non-ducted (pressurized floor plenum) applications. A 90° rotation (CCW to open) low leakage damper and integral modulating actuator provide precise airflow control.

FEATURES:

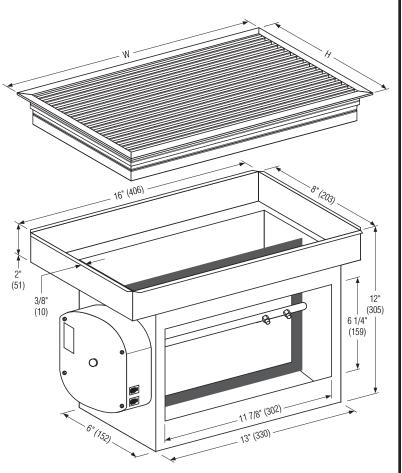
- . Meets all the requirements of NFPA 90A.
- Complete assembly including actuator is UL tested and classified in accordance with UL standard 2043.
- Simple installation, unit fits into place from the top (room side) of the floor panel.
- 12" (305) overall height allows installation in 12" (305) raised access floors.
- Five available heavy duty core styles to choose from (see following page).
- All heavy duty cores are removable and supplied with core clips as standard.
- Two available frame options (Frame F or H).
- Standard fastening is Type B friction spring clips.
- Compact 24 VAC direct drive proportional actuator c/w cover.
- Minimum and maximum airflow limits are achieved by limiting the range of the control signal.
- Actuator features two RJ12 ports for simple interconnection using modular plenum rated cables. Multiple units can be 'daisy-chained' together.
- Optional thermostat, thermostat cable and power supply modules are available (see following pages).
- Optional Type DV directional vanes provide an adjustable discharge pattern to enhance coverage of perimeter windows and reduce throw.
- Optional BKP black painted finish on interior plenum surfaces.
- Standard finish is AW Appliance White.



NAILOR INDUSTRIES INC. FLOOR DIFFUSER

"AS TO HEAT RELEASE RATE AND SMOKE OPTICAL DENSITY ONLY"

R21545



FLOOR OPENING = 16 1/4" x 8 1/4" (413 x 210) W = 17 5/8" (448) FOR FRAME F OR 17 1/8" (435) FOR FRAME H H = 9 5/8" (244) FOR FRAME F OR 9 1/8" (232) FOR FRAME H

SCHEDULE TYPE:	Page 1 of 3				
PROJECT:	Dimensions are in inches (mm).				
ENGINEER:	DATE	B SERIES	SUPERSEDES	DRAWING NO.	
CONTRACTOR:	2 - 12 - 07	NLD	8 - 30 - 05	NLD-VC	



VAV LINEAR FLOOR DIFFUSER OPTIONS

UNDERFLOOR AIR DISTRIBUTION SYSTEMS VAV • COOLING ONLY • NON-DUCTED

MODEL: NLD-VC

1. CORE SELECTION: ☐ 480 - 1/8" (3) Bars - 1/4" (6) Spacing ☐ 481 - 1/8" (3) Bars - 1/4" (6) Spacing - 0° Deflection (Standard) - 15° Deflection 5/8" 3/4" HEEL PROOF HEEL PROOF ☐ 240 - 1/4" (6) Bars - 1/2" (13) Spacing ☐ 241 - 1/4" (6) Bars - 1/2" (13) Spacing ☐ 243 - 1/4" (6) Bars - 1/2" (13) Spacing - 0° Deflection - 15° Deflection - 30° Deflection PENCIL PROOF PENCIL PROOF PENCII PROOF 2. FRAME SELECTION: 3. FASTENING SELECTION: OVFRALL = D + 1 5/8" (41) ---■ TYPE B ■ TYPE A \Box F ПН #8 Countersunk Screw Spring Clip 1" (25) 3/4" (19) Holes. (Frame F only) Bevelled (Frames F or H) Border (Standard) (Optional) Border Flange (Standard) (Standard) Flange (Optional) D = DUCT SIZE -D = DUCT SIZE -4. ACTUATOR CABLE SELECTION: 5. FINISH SELECTION: ☐ AW Appliance White (Standard) ☐ 12 12 ft. long (Standard) ☐ GRT Gray (textured) □ 20 20 ft. long ☐ BKT Black (textured) ☐ AL Aluminum ☐ SA Satin (clear) Anodized ☐ BC Brushed clear-coat lacquer ☐ MI Mill ☐ BK Black ☐ SP Special ☐ SPT Special (textured) 6. OPTIONS: □ DV **Directional Vanes** ■ BKP Plenum interior Fully adjustable extruded painted black. aluminum blades on 3/4" (19) centers perpendicular to length. **SCHEDULE TYPE:** Page 2 of 3 Dimensions are in inches (mm). PROJECT: **B SERIES SUPERSEDES** DRAWING NO. **ENGINEER:** DATE **CONTRACTOR:** 2 - 12 - 07 NLD 8 - 30 - 05 NLD-VC



VAV LINEAR FLOOR DIFFUSER CONTROL DIAGRAM

UNDERFLOOR AIR DISTRIBUTION SYSTEMS VAV • COOLING ONLY • NON-DUCTED

MODEL: NLD-VC

DESCRIPTION:

The Nailor NLD floor diffuser is designed to provide VAV control in cooling only applications. Advanced micro-computer electronics and P+I control algorithms provide precise temperature control.

CONTROL FEATURES:

- Fast connection/wiring between units with RJ12 (phone jack) connections. Allows units to be quickly installed or relocated.
- Compact direct-drive 24 VAC actuator utilizes a 2 - 10 VDC control signal for precise airflow control.
- Standard 12 ft. modular plenum rated cables, for interconnection between diffusers, allows diffusers to be spaced on 10 ft. intervals (20 ft. cables optional).
- Power supply modules allow connection of up to 12 units on each line voltage connection (6 diffusers on

each side) (8 units total or 4 on each side with optional 20 ft. cables).

- Each thermostat can control a maximum of 3 power supplies.
- Minimum and maximum airflow limits are adjusted underneath the thermostat cover.

TO NEXT

DIFFUSER

ACCESSORIES:

- 1. Thermostat
 - □ NCTE-5015-10 °F Scale
- NCTE-5015-11 °C Scale

DIFFUSER WITH ACTUATOR

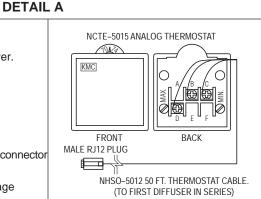
NHSO-5013-12 MODULAR PLENUM CABLE 12 FT. LONG.

(ALLOWS FOR 10 FT. SPACING BETWEEN DIFFUSERS).

(OPTIONAL NHSO-5013-20 MODULAR PLENUM RATED CABLE

20 FT, LONG ALLOWS FOR 18 FT, SPACING BETWEEN DIFFUSERS).

- 2. Cables:
 - □ NHSO-5012 50 ft. Thermostat Cable
- Power Supply module (includes NHSO-5011 transformer cable, NHSO-5010 3-way connector and transformer mounted & wired in a sheetmetal enclosure):
 - ☐ NPS-120 120 Volt Supply Voltage ☐ NPS-277 277 Volt Supply Voltage
 - □ NPS-240 240 Volt Supply Voltage □ NPS-480 480 Volt Supply Voltage
- Special Features:



Ø N

⊘ L1

⊚ GND

NHS0-5011

NPS POWER SUPPLY MODULE

(INCLUDES TRANSFORMER CABLE.

3-WAY CONNECTOR AND CONTROL

TRANSFORMER, MOUNTED & WIRED

IN A 9" x 8" x 5 3/4" (229 x 203 x 146)

SHEET METAL ENCLOSURE)

24 VAC 75 VA

TRANSFORMER

NHS0-5010

3-WAY

TO NEXT

DIFFUSER

DETAIL B

NCTE-5015

ANALOG

THERMOSTAT

SEE DETAIL B

WALL

NHSO-5012

50 FT.

THERMOSTAT

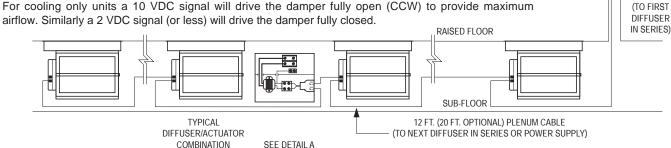
CABLE

SYSTEM OVERVIEW (SIDE VIEW):

A maximum of six actuators can be daisy chained on each side of a power supply module (4 actuators with optional 20 ft, cables). This allows a maximum of twelve actuators per power supply (8 actuators total with optional 20 ft. cables). Each thermostat can handle up to three power supply/actuator sub-systems for a total of up to thirty-six diffusers per thermostat, (24 diffusers with optional 20 ft. cables).

CONNECTION TO DDC CONTROLS:

The standard thermostat provides a direct acting 2 - 10 VDC control signal (Terminal D) to the actuator (Terminal B is Common). These wires can be connected to another signal source for control by the BMS. For cooling only units a 10 VDC signal will drive the damper fully open (CCW) to provide maximum



SCHEDULE TYPE:	Page 3 of 3				
PROJECT:	Dimensions are in inches (mm).				
ENGINEER:	DATE	B SERIES	SUPERSEDES	DRAWING N	
CONTRACTOR:	2 - 12 - 07	NLD	8 - 30 - 05	NLD-VC	