

# STATIC STAINLESS STEEL MULTI-BLADE FIRE DAMPER

FOR USE IN STATIC SYSTEMS
HIGH PERFORMANCE • AIRFOIL BLADE
1 1/2 HR. LABEL • VERTICAL MOUNT

**MODELS: 1200SS AND 1201SS (TYPE A)** 



#### **QUALIFICATIONS:**

- UL 555 & CAN/ULC-S112 CLASSIFIED FIRE DAMPER 1 1/2 hr. Label (File # R9492).
- Meets NFPA 80, 90A and 101 as well as IBC and NBC (Canada) Building Code requirements.
- California State Fire Marshal Listing No. 03225-0935:101.
- City of New York MEA# 366-03-M.

The 1200SS Series dampers are ideal for high humidity, mildly corrosive or, with optional Type 316 construction, more severe environment applications where building codes require a fire damper for the protection of ductwork penetrations in walls that have a fire resistance rating of up to 2 hours.

The 1200SS Series is classified for use only in static "fans off" systems where the HVAC system is automatically shut down in the event of a fire alarm.

The 1200SS Series has been especially designed and tested to provide premium performance. Airfoil blade design and elimination of blade sills, top and bottom, provide a low pressure drop design.

The 1200SS Series features the industry proven over-center knee-lock design with high torque spring/fusible link closure.

Unique, inter-locking double skin blade design provides flame and smoke seal under fire conditions.

The 1200SS is supplied as standard with an internal crank arm and locking screw which holds the damper in the fully open position, but may also be used for system balancing if required.

### **STANDARD SPECIFICATION:**

Frame: 5" x 7/8" x 16 ga. (127 x 22 x 1.6) stainless steel hat channel.

Blades: 14 ga. (2.0) equivalent stainless steel formed airfoil on 5 1/2"

(140) centers. Opposed blade action.

**Linkage:** Concealed in frame. 12 ga. (2.7) stainless steel.

Bearings: 1/2" (13) dia. sintered stainless steel.

Axles: 1/2" (13) dia. stainless steel double bolted to blades.

Jackshaft: 1/2" (13) dia. stainless steel. CCW rotation to open.

Internal locking quadrant is factory installed.

**Fusible Link:** 165°F (74°C) standard. 212°F (100°C) available. **Minimum Size:** Vertical mount only: 8" x 8" (203 x 203).

Maximum Size: Single Section

Vertical mount only: 36" x 48" (914 x 1219).

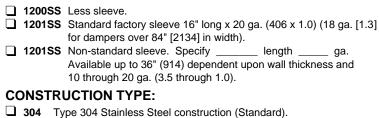
Multiple Section Assembly

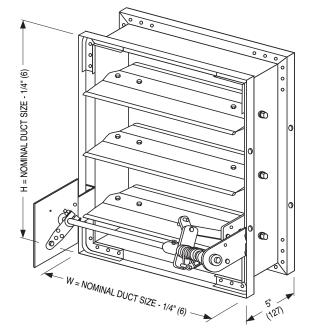
☐ 316 Type 316 Stainless Steel construction (Optional).

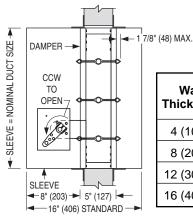
Vertical mount only: 144" x 96" (3658 x 2438).

Dampers with duct heights less than 8" (203) require a Type 'B' sleeve enclosure (Model 1202SS-3). Duct sizes less than 8" (203) in width only, or in both width and height require a Type 'C' enclosure (Model 1203SS-3).

## **BASE MODEL SELECTION:**







Wall Thickness	Minimum Sleeve Length		
4 (102)	16 (406)		
8 (203)	20 (508)		
12 (305)	24 (610)		
16 (406)	28 (711)		

### **OPTIONS:**

	SMP	Side mounting plate
--	-----	---------------------

■ MLS-300 Position indicator switch pack

☐ JSS Flexible stainless steel jamb seals

QS1 Quick—set retaining angle (one side)

QS2 Quick—set retaining angles (two sides)

Note: QS1 and QS2 are galvanized steel.

☐ Special features

For installation instructions, see IOM-MBSSFDINST.

SCHEDULE TYPE:	Dimensions are in inches (mm).			
PROJECT:				
ENGINEER:	DATE	B SERIES	SUPERSEDES	DRAWING NO.
CONTRACTOR:	1 - 1 - 12	1200	3 - 21 - 11	1200SS-1