

STATIC STAINLESS STEEL MULTI-BLADE FIRE DAMPER

FOR USE IN STATIC SYSTEMS HIGH PERFORMANCE • AIRFOIL BLADE 3 HR. LABEL • VERTICAL MOUNT

MODEL: 1202SS-3 (TYPE B SLEEVE ENCLOSURE)

FOR DUCTS UNDER 8" (203) IN HEIGHT AND 8" (203) OR MORE IN WIDTH

QUALIFICATIONS:

- UL 555 & CAN/ULC-S112 CLASSIFIED FIRE DAMPER 3 hr. Label (File # R9492).
- Meets NFPA 80, 90A and 101 as well as IBC and NBC (Canada) **Building Code requirements.**
- California State Fire Marshal Listing No. 03225-0935:101.
- City of New York MEA# 366-03-M.

The 1200SS-3 Series dampers are ideal for high humidity, mildly corrosive or, with optional Type 316 construction, more severe environment applications where building codes require a fire damper for the protection of ductwork penetrations in walls that have a fire resistance rating of up to 4 hours.

The 1200SS-3 Series is classified for use only in static "fans off" systems where the HVAC system is automatically shut down in the event of a fire alarm.

The 1200SS-3 Series has been especially designed and tested to provide premium performance. Airfoil blade design and elimination of blade sills, top and bottom, provide a low pressure drop design.

The 1200SS-3 Series features the industry proven over-center knee-lock design with high torque spring/fusible link closure.

Unique, inter-locking double skin blade design provides flame and smoke seal under fire conditions.

The 1202SS-3 is supplied as standard with an internal crank arm and locking screw which holds the damper in the fully open position, but may also be used for system balancing if required.

STANDARD SPECIFICATION:

Frame: 5" x 7/8" x 16 ga. (127 x 22 x 1.6) stainless steel hat channel.

Blades: 14 ga. (2.0) equivalent stainless steel formed airfoil on 5 1/2"

(140) centers. Opposed blade action.

Linkage: Concealed in frame. 12 ga. (2.7) stainless steel.

Bearings: 1/2" (13) dia. sintered stainless steel.

Axles: 1/2" (13) dia. stainless steel double bolted to blades. 1/2" (13) dia. stainless steel. CCW rotation to open. Jackshaft:

Internal locking quadrant is factory installed. Fusible Link: 165°F (74°C) standard. 212°F (100°C) available.

Min. Duct Size: Vertical mount only: 8" x 4" (203 x 102).

(Overall damper height is 8" [203]).

Max. Duct Size: Single Section

Vertical mount only: 36" x 7 1/2" (914 x 191).

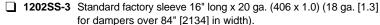
Multiple Section Assembly

Vertical mount only: 120" x 7 1/2" (3048 x 191) (Individual

section width not to exceed 30" [762]).

Units less than 8" (203) in width only, or in both width and height, require a Type 'C' enclosure (Model 1203SS-3).

BASE MODEL SELECTION:

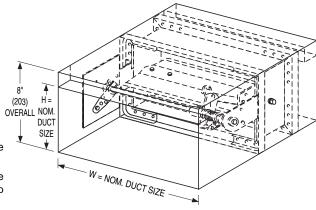


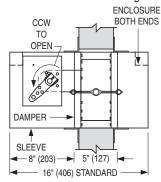
■ 1202SS-3 Non-standard sleeve. Specify length Available up to 36" (914) dependent upon wall thickness and

10 through 20 ga. (3.5 through 1.0).

CONSTRUCTION TYPE:

- ☐ 304 Type 304 Stainless Steel construction (Standard).
- 316 Type 316 Stainless Steel construction (Optional).





Wall Thickness	Minimum Sleeve Length
4 (102)	16 (406)
8 (203)	20 (508)
12 (305)	24 (610)
16 (406)	28 (711)

OPTIONS:

☐ QS2

- MLS-300 Position indicator switch pack
- □ JSS Flexible stainless steel jamb seals ☐ QS1
- Quick-set retaining angle (one side)
 - Note: QS1 and QS2 are galvanized steel.

Quick-set retaining angles (two sides)

Special features

For installation instructions, see IOM-MBSSFDINST.

SCHEDULE TYPE: Dimensions are in inches (mm). **PROJECT: ENGINEER:** DATE **B SERIES** SUPERSEDES DRAWING NO. **CONTRACTOR:** 1 - 1 - 12 1200 3 - 21 - 11 1200SS-3-2