

SMOKE DAMPER AIRFOIL BLADE • HIGH PERFORMANCE **ULTRA-LOW LEAKAGE MODEL: 1212** (TYPE B SLEEVE ENCLOSURE)

FOR DUCTS 8" (203) OR MORE IN WIDTH AND UNDER 8" (203) IN HEIGHT (6" [152] IF WIDTH IS 18" [457] OR UNDER).

QUALIFICATIONS:

- UL 555S CLASSIFIED SMOKE DAMPER (File # R9492) Leakage Class I or II at 250°F or 350°F elevated temperature.
- Meets NFPA 90A, 92A, 92B, 101 and 105 as well as IBC and NBC (Canada) Building Code requirements.
- California State Fire Marshal Listing No. 03230-0935:107.
- City of New York. MEA # 366-03-M.
- Maximum velocity: Up to 4000 fpm @ 8" w.g.

The 1210 Series dampers are ideal for applications where building codes require a leakage rated smoke damper as part of a static smoke control or dynamic smoke management system.

The 1210 Series has been especially designed and tested to offer premium performance and is AMCA licensed. The 1210 Series provides the lowest leakage class available and is gualified for vertical or horizontal installation with airflow in either direction. Airfoil blade design and elimination of blade sills, top and bottom, provide lowest pressure drop. Unique inter-locking double skin blade design eliminates combustible blade seals and provides flame and smoke seal under fire conditions.

STANDARD SPECIFICATION:

Frame: 5" x 7/8" x 16 ga. (127 x 22 x 1.6) galvanized steel hat channel.

Blades: 14 ga. (2.0) equivalent galvanized steel formed airfoil on 5 1/2" (140) centers.

Concealed in frame. 12 ga. (2.7) plated steel. Linkage: Bearings: 1/2" (13) dia. self-lubricating oilite bronze. Axles: 1/2" (13) dia. plated steel double bolted to blades. Jackshaft: 1/2" (13) dia. cadmium plated steel.

Jamb Seals: Cambered stainless steel.

Sizes (Duct W x H):

Velocity/ Pressure Rating	Elevated Temp. °F	Minimum	Maximum	
		Single Section	Single Section	Multiple Section
		Vertical/Horizontal	Vertical/Horizontal	Vertical/Horizontal
24, 34, 36, 46, 48	250/350	Minumum size is 8" x 4" (203 x 102). Overall damper height is 8" (203), 6" (152) on duct sizes 18" x 5 1/2" (457 x 140) and under.	36" x 7 1/2" (914 x 191)	144" x 7 1/2" (3658 x 191)

Note: Duct sizes less than 8" (203) in width require a Type C enclosure (Model 1213).


SLEEVE/ENCLOSURE SELECTION:

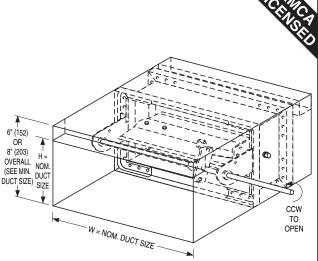
- 1212 Standard factory sleeve (caulked to UL requirements) 16" long x 20 ga. (406 x 1.0) (18 ga. for dampers over 84" (2134) in width).
- Non-standard sleeve. Specify ____ 1212 Available up to 36" (914) in length and 10 through 20 ga. (3.5 through 1.0).

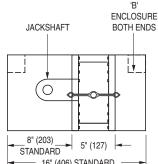
LEAKAGE CLASS/ELEVATED TEMPERATURE:

- □ II @ 250°F (Standard)
- □ II @ 350°F (Optional)

SCHEDULE TYPE: PROJECT:







ENGINEER:	DATE	B SERIES	SUPERSEDES	DRAWING NO.	
CONTRACTOR:	5 - 7 - 12	1200	5 - 9 - 11	1210-2	

SSIFIX