

SMOKE DAMPER

AIRFOIL BLADE • HIGH PERFORMANCE ULTRA-LOW LEAKAGE • SQUARE, RECTANGULAR OR OVAL DUCT CONNECTION





QUALIFICATIONS:

- UL 555S CLASSIFIED SMOKE DAMPER (File # R9492) Leakage Class I or II at 250°F or 350°F elevated temperature.
- Meets NFPA 90A, 92A, 92B, 101 and 105 as well as IBC and NBC (Canada) Building Code requirements.
- California State Fire Marshal Listing No. 03230-0935:107.
- · City of New York. MEA # 366-03-M.
- Maximum velocity: Up to 4000 fpm @ 8" w.g.

The 1210 Series dampers are ideal for applications where building codes require a leakage rated smoke damper as part of a static smoke control or dynamic smoke management system.

The 1210 Series has been especially designed and tested to offer premium performance and is AMCA licensed. The 1210 Series provides the lowest leakage class available and is qualified for vertical or horizontal installation with airflow in either direction. Airfoil blade design and elimination of blade sills, top and bottom, provide lowest pressure drop. Unique inter-locking double skin blade design eliminates combustible blade seals and provides flame and smoke seal under fire conditions.

STANDARD SPECIFICATION:

Frame: 5" x 7/8" x 16 ga. (127 x 22 x 1.6) galvanized steel hat channel.

Blades: 14 ga. (2.0) equivalent galvanized steel formed airfoil on 5 1/2" (140) centers.

Linkage: Concealed in frame. 12 ga. (2.7) plated steel. Bearings: 1/2" (13) dia. self-lubricating oilite bronze. Axles: 1/2" (13) dia. plated steel double bolted to blades.

Jackshaft: 1/2" (13) dia. cadmium plated steel.

Jamb Seals: Cambered stainless steel.

Sizes (Duct W x H):

OLEGO (Buot W X II).							
Velocity/	Elevated	Minimum	Maximum				
Pressure	Temp.	Single Section	Single Section	Multiple Section			
Rating	°F	Vertical/Horizontal	Vertical/Horizontal	Vertical/Horizontal			
24, 34, 36, 48	250/350		34" x 46" (864 x 1168)	142" x 94" (3607 x 2388) or 286" x 46" (7264 x 1219)			
48	250	4" x 4" (102 x 102)	34" x 46" (864 x 1168)	142" x 94" (3607 x 2388) or 286" x 46" (7264 x 1219)			
48	350		34" x 22" (864 x 559)	142" x 46" (3607 x 1168) or 286" x 22" (7264 x 559)			

SLEEVE/ENCLOSURE SELECTION:

- ☐ 1213 Standard factory sleeve (caulked to UL requirements) 16" long x 20 ga. (406 x 1.0) (18 ga. for dampers over 84" [2134] in width).
- ☐ 1213 Non-standard sleeve. Specify length Available up to 36" (914) in length and 10 through 20 ga. (3.5 through 1.0).

(Standard)

LEAKAGE CLASS/ELEVATED TEMPERATURE:

☐ I ☐ II @ 250°F (Standard) ☐ II @ 350°F (Optional)

DYNAMIC VELOCITY/PRESSURE RATING:

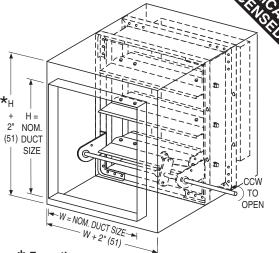
- **24** 2000 fpm @ 4" w.g. **34** 3000 fpm @ 4" w.g.
- **☐** 36 3000 fpm @ 6" w.g.
- **46** 4000 fpm @ 6" w.g.
- (Optional) **48** 4000 fpm @ 8" w.g.

ACTUATOR SELECTION:

SCHEDULE TYPE:

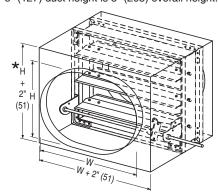
☐ Electric Pneumatic **ACTUATOR LOCATION:**

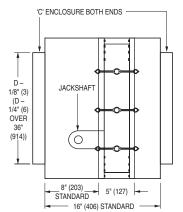
☐ External ☐ Internal (in the airstream)



* Exception:

5" (127) duct height is 8" (203) overall height.





ACTUATOR FAIL POSITION:

- ☐ Normally Closed (std.) ☐ Normally Open **OPTIONS:**
- ☐ BS Stainless steel bearings ☐ MLS-300 Position indicator switch pack

For installation instructions, see IOM-SDINST.

00.12022 111 21					
PROJECT:	Dimensions are in inches (mm).				
ENGINEER:	DATE	B SERIES	SUPERSEDES	DRAWING	
CONTRACTOR:	9 - 1 - 23	1200	5 - 7 - 12	1210-4	