

## MODULATING SMOKE DAMPER

AIRFOIL BLADE • HIGH PERFORMANCE ULTRA-LOW LEAKAGE • SQUARE, RECT. OR **OVAL DUCT CONNECTION** 

MODEL: 1213M (TYPE C SLEEVE ENCLOSURE)



#### **QUALIFICATIONS:**

- UL 555S CLASSIFIED SMOKE DAMPER (File # R9492) Leakage Class I at 250°F elevated temperature.
- Meets NFPA 90A, 92A, 92B, 101 and 105 as well as IBC and NBC (Canada) Building Code requirements.
- California State Fire Marshal Listing No. 03230-0935:107.
- City of New York MEA# 366-03-M.
- Maximum velocity: 2000 fpm@ 4" w.g.

The 1210M Series modulating dampers are classified for use as a volume control damper in applications where building codes require a leakage rated smoke damper as part of a static smoke control or dynamic smoke management system.

The 1210M Series has been especially designed and tested to offer premium performance. The 1210M Series provides the lowest leakage class available and is qualified for vertical or horizontal installation with airflow in either direction. Airfoil blade design and elimination of blade sills, top and bottom, provide lowest pressure drop. Unique inter-locking double skin blade design eliminates combustible blade seals and provides flame and smoke seal under fire conditions.

### STANDARD SPECIFICATION:

**Frame:** 5" x 7/8" x 16 ga. (127 x 22 x 1.6) galvanized steel hat channel. Blades: 14 ga. (2.0) equivalent galvanized steel formed airfoil on 5 1/2" (140) centers.

Concealed in frame. 12 ga. (2.7) plated steel. Linkage: Bearings: 1/2" (13) dia. self-lubricating oilite bronze. 1/2" (13) dia. plated steel double bolted to blades. Axles:

Jackshaft: 1/2" (13) dia. cadmium plated steel.

Jamb Seals: Cambered stainless steel.

# Sizes (Duct W x H):

Velocity/	Elevated Temp.	Minimum	Maximum	
Pressure		Single Section	Single Section	Multiple Section
Rating	°F	Vertical/Horizontal	Vertical/Horizontal	Vertical/Horizontal
24	250	4" x 4" (102 x 102)	34" x 46" (864 x 1168)	142" x 94" (3607 x 2388) or 286" x 46" (7264 x 1168)

### **SLEEVE/ENCLOSURE SELECTION:**

☐ 1213M Standard factory sleeve (caulked to UL requirements) 16" long x 20 ga. (406 x 1.0). □ 1213M Non-standard sleeve. Specify \_\_ length Available up to 36" (914) in length and 10 through 20 ga. (3.5 through 1.0).

LEAKAGE CLASS/ELEVATED TEMPERATURE: 1 @ 250°F DYNAMIC VELOCITY/PRESSURE RATING: 24 2000 fpm @ 4" w.g.

#### **ACTUATOR SELECTION:**

☐ Electric ☐ Pneumatic

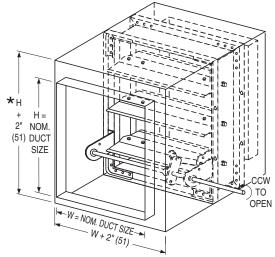
**ACTUATOR LOCATION:** 

☐ External ☐ Internal (in the airstream)

ACTUATOR FAIL POSITION: Closed.	
SCHEDULE TYPE:	

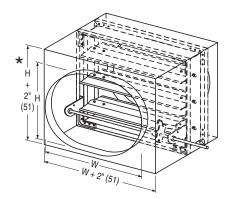
PROJECT:

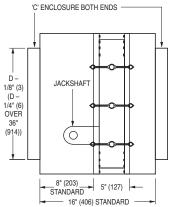
Dimensions are in inches (mm) **B SERIES ENGINEER:** DATE SUPERSEDES DRAWING NO. **CONTRACTOR:** 9 - 1 - 23 1200 5 - 7 - 12 1210M-4



#### \* Exception:

5" (127) duct height is 8" (203) overall height.





## **OPTIONS:**

□ BS Stainless steel bearings **MLS-300** Position indicator switch pack

For installation instructions, see IOM-SDINST.