

LIGHT TROFFER DIFFUSER RETURN • SINGLE SIDE MODEL SERIES: 5410R

DESCRIPTION:

- Standard design is for use with flush slot type light troffers and fits most models.
- Custom fabrication available to suit individual light troffer designs.
- For non-ducted plenum return applications.
- Effectively blocks light leakage from the ceiling space.
- Optional air volume damper/controller. Adjustable through light fixture slot opening for return air balancing.
- · Option available for regressed slot light troffers.

STANDARD CONSTRUCTION:

MATERIAL: 22 ga. corrosion-resistant steel. **FINISH:** BK Black on exposed surfaces.

SPECIFY:

'A' dimension (if non-standard)

OPTIONS:

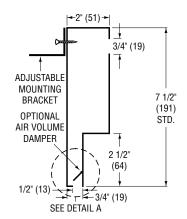
- IN Internal insulation
- EX External foil back insulation
- □ RS Regressed slot light fixture
- ☐ ID Inlet Damper

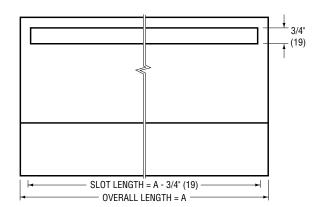
SPECIAL FEATURES:

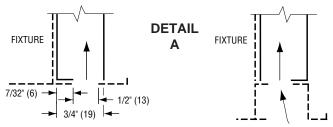
Specify _____

NOTE:

The light troffer manufacturer should provide an approved fully dimensioned drawing to ensure compatibility. In some cases, a sample light fixture will be required to be sent to the factory.







STANDARD MODEL

REGRESSED SLOT OPTION

(Horizontal lip reversed)

STANDARD DIMENSIONAL DATA:

| TROFFER SIZE (CEILING MODULE) | | | | | | |
|-------------------------------|--------|---------------------|------|--|--|--|
| IMPERIAL MODULES (INCHES) | | METRIC MODULES (MM) | | | | |
| FIXTURE SIZE | Α | FIXTURE SIZE | ^ | | | |
| l w | | W | A | | | |
| 24 | 17 1/2 | 600 | 445 | | | |
| 36 | 25 3/4 | 900 | 654 | | | |
| 48 | 41 1/2 | 1200 | 1054 | | | |
| 60 | 49 3/4 | 1500 | 1264 | | | |

| SCHEDULE TYPE: | Dimensions are in inches (mm). | | | |
|----------------|---------------------------------------|----------|-------------|-------------|
| PROJECT: | Differisions are in filenes (fillin). | | | |
| ENGINEER: | DATE | B SERIES | SUPERSEDES | DRAWING NO. |
| CONTRACTOR: | 3 - 8 - 00R | 5400 | 5400-1/5-89 | 5400-3 |