SIEMENS

Technical Instructions

Document No. A6V12103468 April 11, 2022

OpenAir® GVD/GKD Series Electronic Damper Actuator

UL Listed Fire/Smoke and Smoke Control Dampers 2-Position, 30-second Run Time,

15-second Spring Return Time



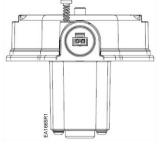


Description	The OpenAir direct coupled, fast-acting, two-position, spring return electronic actuators are available as 24 Vac, 120 Vac, and 230 Vac models. They are intended for use on UL-listed smoke control dampers and combination fire/smoke rated dampers.					
Features	• Optional built-in auxiliary switches: Fixed switch points at 5° and 85° rotation.					
	 Optional built-in Electronic Fusible Link (EFL) capability with four temperature ratings: 165°F (74°C), 212°F (100°C), 250°F (121°C), and 350°F (177°C). 					
	Reversible fail-safe spring return.					
	High temperature polymer housing.					
	Pre-cabled, insulated lead wires.					
	 Thirty-second powered operation at rated torque, temperature and voltage. 					
	Fifteen-second mechanical fail-safe at rated torque and temperature.					
Application	This actuator is used for the control of dampers requiring up to 80 lb-in (9 Nm) (GKD) and 200 lb-in (22 Nm) (GVD) driving torque. It is intended for control of UL-listed smoke control dampers and combination fire/smoke HVAC dampers. This actuator is designed to meet the 2002 revisions to the UL 555/555S and the AMCA Standard 520 specifications.					

Product Numbers

	Torque		Voltage			Control Signal	ity		itch
Product Number	80 Ib-in (9Nm)	200 lb-in (22 Nm)	24 Vac	120 Vac	230 Vac	2-Position	EFL Capability	3-ft Plenum Cable	Auxiliary Switch
GKD121.1U	•	_	٠		_	٠	•	۲	—
GKD126.1U	•	_	•			•	•	•	•
GKD221.1U	•	_	_			•	•	•	—
GKD226.1U	•	_	_	•	_	•	•	•	•
GKD321.1U	•	_	_		•	•	•	٠	—
GKD326.1U	•	_	_		٠	•	•	•	•
GVD121.1U	_	•	•	_	_	•	•	٠	_
GVD126.1U	_	•	•		_	•	•	•	•
GVD221.1U	_	•	_	•	_	٠	•	۲	—
GVD226.1U	_	•	—	•	_	•	•	•	•
GVD321.1U		•	—	_	٠	•	•	٠	
GVD326.1U	_		_		•	•	•	٠	•

Accessories



Electronic Fusible Link (EFL)

ASK791.165 (165°F [74°C] operation) ASK791.212 (212°F [100°C] operation) ASK791.250 (250°F [121°C] operation) ASK791.350 (350°F [177°C] operation)

Determine and order appropriate actuator before selecting an EFL.

Figure 1. Electronic Fusible Link.

Warning/Caution Notations

WARNING	Personal injury or loss of life may occur if you do not perform a procedure as specified.
CAUTION:	Equipment damage may occur if you do not perform a procedure as specified.

Service

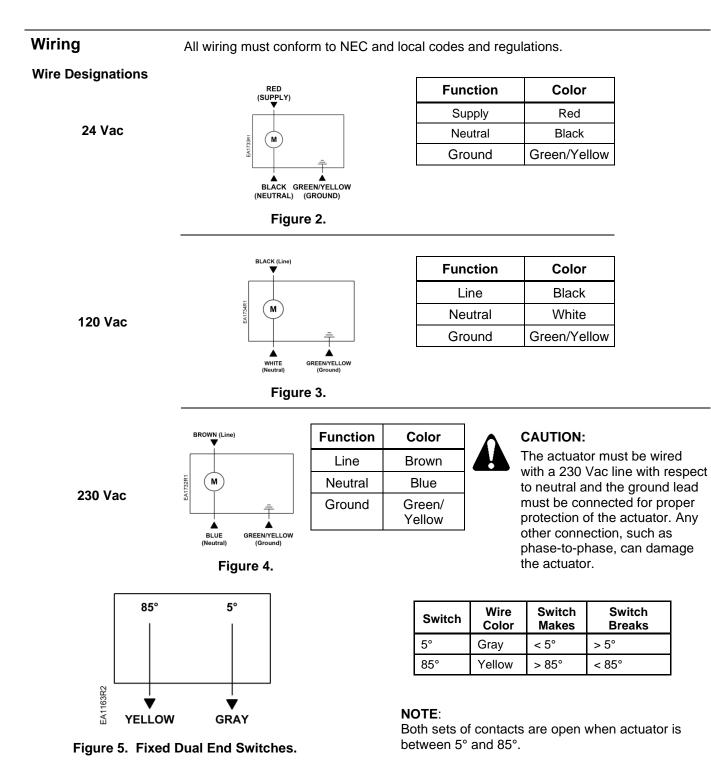
WARNING:

Do not open the actuator. Personal injury may occur if opened. Opening the actuator voids the warranty.

If the actuator is inoperative, replace the unit.

Specifications	Operating vo	•	24 Vac ±20%		
Power supply	Fre	quency	50/60 Hz 120 Vac ±10%		
	Fre	quency	60 Hz 230 Vac ±10%		
	Power Cons	umption:	GKD (80 lb-in) Run/Hold	GVD (200 lb-in) Run/Hold	
	GxD12x.	1U	26 VA/8 VA	35 VA/9 VA	
	GxD22x.	1U	26 VA/8 VA	35 VA/9 VA	
	GxD32x.	1U	26 VA/8 VA	35 VA/9 VA	
		CAUTION: Continuous use at voltages damage the actuator.	above the recommende	ed tolerances may	
Function	Running tore	que	80 lb-in GKD (9 Nm) (minimum) 200 lb-in GVD (23 Nm) (minimum)		
	Stall torque	(minimum)	130 lb-in GKD (14.6 Nm) (minimum) 280 lb-in GVD (32 Nm) (minimum)		
	Powered rur	ntime for 90°	30 seconds nomi	inal	
		e closing (on power loss) ing return	15 seconds maximum		
	Nominal ang	le of rotation	95°		
ife Expectancy			Minimum 20,000 full stroke cycles		
Mounting	Damper sha	ft size	1/2-inch (12,7 mm) to 1" (25 mm) round		
mounting	Damper sha	ft length, minimum	3-inch (76.2 mm)		
Housing	Enclosure		NEMA 1/IP40		
liousing	Material		High temperatu	ire polymer	
Ambient conditions	Operation		0°F to 140°F (-18°C to 60°C) one time 350°F (177°C) ½ hour per UL555S		
	Storage and	transport	–40°F to 158°F (·	–40°C to 70°C)	
	Ambient hur	nidity (non-condensing)	Maximum 95% rł	n non-condensing	
	Cross-linked	polyethelene cable	400°F (200°C)		
Fixed Dual End Switches	Fixed Dual End Switches AC rating Temperature rating		24 Vac to 250 Vac, 24 Vdc 6A resistive/ 2 FLA/12 LRA 350°F (177°C)		
	remperature	Fraung	UL60730		
Agency certification			cUL CSA 60730		
				or residential, commercial,	
			Australian RCM		
			China-RoHS with Protection Use P	n Environmental	
Miscellaneous	Pre-cabled of				
	Length:		3 ft (0.9m)		
	Dim		19/30 strand 18 GA		
	Dimensions		10.7" H × 3.4" W × 3.8" D (272.8 mm H ×101.5 mm W×96.4 mm D)		
	Weight		≈9 lb (4.1 kg)		
	Country of C	Drigin	USA		

Operation	 When power is applied, the actuator coupling moves toward the open position, 90°. The actuator opens in 30 seconds nominal, 90° at 60 Hz. In the event of a power failure or when operating voltage is turned off, the actuator returns to the 0 position. The return time is 15 seconds nominal for 90°. The National Fire Protection Association NFPA 92A Standard for Recommended Practice for Smoke-Control System and UL 864 Standard for Control Units and Accessories for Fire Alarm Systems, require weekly self-tests for dedicated smoke control equipment used in a smoke control system. The National Fire Protection Association NFPA 72 Standard for National Fire Alarm Codes states that all life-safety systems are to be functionally checked at least annually. The GVD/GKD actuators do not require any periodic cycling to function properly as an integral part of an active smoke control damper system. Check the smoke control damper/actuator every time you functionally check your smoke detectors, emergency lights, and/or power generators for operation. 					
Installation	See OpenAir® GVD/GKD Series Electronic Damper Actuator Designed for UL Listed Fire/Smoke and Smoke Control Dampers Installation Instructions (A5W00094027) for detailed guidelines.					
	CAUTION:					
	Read and carefully follow the Installation Instructions to avoid equipment damage.					





CAUTION:

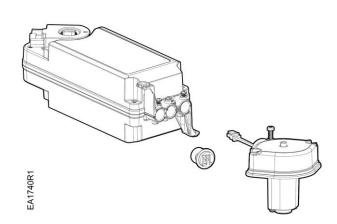
Mixed switch operation to the switching outputs of both dual end switches (5° and 85°) is not permitted.

Either AC line voltage from the same phase must be applied to all four outputs of the fixed dual end switches, or UL-Class 2 voltage must be applied to all four outputs.

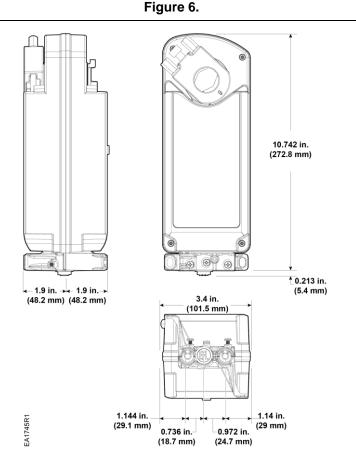
Wiring, Continued

NOTE:

If you are not using an EFL, do not modify the actuator. An EFL or jumper must be installed for actuator to work properly.



Dimensions





Information in this publication is based on current specifications. The company reserves the right to make changes in specifications and models as design improvements are introduced. OpenAir is a registered trademark of Siemens Schweiz AG. Other product or company names mentioned herein may be the trademarks of their respective owners. © 2022 Siemens Industry, Inc.

Siemens Industry, Inc. Smart Infrastructure 1000 Deerfield Parkway Buffalo Grove, IL 60089 USA + 1 847-215-1000 Your feedback is important to us. If you have comments about this document, please send them to <u>sbt_technical.editor.us.sbt@siemens.com</u>

Document No. A6V12103468 Printed in the USA Page 6