

## DYNAMIC STAINLESS STEEL MULTI-BLADE FIRE DAMPER

FOR USE IN DYNAMIC OR STATIC SYSTEMS HIGH PERFORMANCE • AIRFOIL BLADE 1 1/2 HR. LABEL • VERTICAL MOUNT

MODEL: D1202SS (TYPE B SLEEVE ENCLOSURE)



FOR DUCTS UNDER 8" (203) IN HEIGHT AND 8" (203) OR MORE IN WIDTH **QUALIFICATIONS:** 

- UL 555 & CAN/ULC-S112 CLASSIFIED DYNAMIC FIRE DAMPER 1 1/2 hr. Label (File # R9492).
- Meets NFPA 80, 90A and 101 as well as IBC and NBC (Canada) **Building Code requirements.**
- California State Fire Marshal Listing No. 03225-0935:0101.
- City of New York. MEA# 366-03-M.
- Maximum velocity 2000 fpm @ 4" w.g. (10 m/s @ 1 kPa).

The D1200SS Series dampers are ideal for high humidity or mildly corrosive applications where building codes require a fire damper for the protection of ductwork penetrations in walls that have a fire resistance rating of up to 2 hrs.

The D1200SS Series is classified for use in dynamic "fans on" systems where the HVAC system remains operative in the event of a fire alarm. Damper closure under airflow is assured.

The D1200SS Series has been especially designed and tested to provide premium performance. Airfoil blade design and elimination of blade sills, top and bottom, provide a low pressure drop design.

The D1200SS Series features the industry proven over-center knee-lock design with high torque spring/fusible link closure.

Unique, inter-locking double skin blade design provides flame and smoke seal under fire conditions.

The D1202SS is supplied as standard with an internal crank arm and locking screw which holds the damper in the fully open position, but may also be used for system balancing if required.

The D1202SS is available in either Type 304 or 316 stainless steel.

### STANDARD SPECIFICATION:

Frame: 5" x 7/8" x 16 ga. (127 x 22 x 1.6) stainless steel hat channel.

Blades: 14 ga. (2.0) equivalent stainless steel formed airfoil on 5 1/2"

(140) centers. Opposed blade action.

Linkage: Concealed in frame. 12 ga. (2.7) stainless steel.

Bearings: 1/2" (13) dia. sintered stainless steel.

Axles: 1/2" (13) dia. stainless steel double bolted to blades.

Jackshaft: 1/2" (13) dia. stainless steel. CCW rotation to open.

Internal locking quadrant is factory installed.

**Fusible Link:** 165°F (74°C) standard.

**Min. Duct Size:** Vertical mount only: 8" x 4" (203 x 102). (Overall damper height is 8" [203]).

Max. Duct Size: Single Section

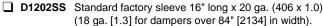
Vertical mount only: 36" x 7 1/2" (914 x 191).

Multiple Section Assembly

Vertical mount only: 144" x 7 1/2" (3658 x 191).

Units less than 8" (203) in width only, or in both width and height, require a Type 'C' enclosure (Model D1203SS).

# **BASE MODEL SELECTION:**

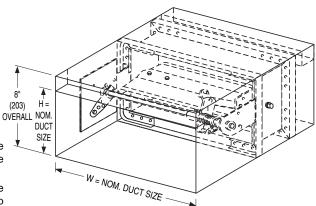


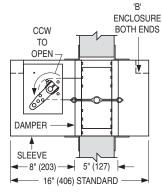
■ D1202SS Non-standard sleeve. Specify length Available up to 36" (914) dependent upon wall thickness and

10 through 20 ga. (3.5 through 1.0).

## **CONSTRUCTION TYPE:**

□ 304 Type 304 Stainless Steel construction (Standard) 316 Type 316 Stainless Steel construction (Optional)





Wall Thickness	Minimum Sleeve Length		
4 (102)	16 (406)		
8 (203)	20 (508)		
12 (305)	24 (610)		
16 (406)	28 (711)		

#### **OPTIONS:**

- MLS-300 Position indicator switch pack
- □ JSS Flexible stainless steel jamb seals
- □ QS1 Quick-set retaining angle (one side)
- QS2 Quick-set retaining angles (two sides)

Note: QS1 and QS2 are galvanized steel.

Special features \_

For installation instructions, see IOM-MBSSFDINST.

SCHEDULE TYPE:	Dimensions are in inches (mm).			
PROJECT:				
ENGINEER:	DATE	B SERIES	SUPERSEDES	DRAWING NO
CONTRACTOR:	4 - 3 - 13	1200	1 - 1 - 12	D1200SS-2