

DAMPER CONTROL PANEL

FOR USE WITH COMBINATION FIRE/SMOKE DAMPERS WITH DTO DUAL TEMPERATURE OVERRIDE (MLS-400) **MODEL: DCP2 KEY SWITCH WITH LIGHTS**

(102)

4"

(102)

Mailor.com

DCP2 DAMPER CONTROL PANEL

(127)

(54)

0

(127)

The DCP2 is a key switch operated control panel with position indicator lights for use with Nailor Combination Fire/Smoke Dampers equipped with the DTO Dual Temperature Override Option (formerly MLS-400). The DCP2 provides the ability to open or close the damper in a dynamic smoke management system or to test the damper. Indicator lights on the DCP2 panel provide visual confirmation of the damper position.

The key switch is a 3 position control switch with the following options:

NORMAL: Damper remains open until closed by the primary heat sensor or smoke detector signal.

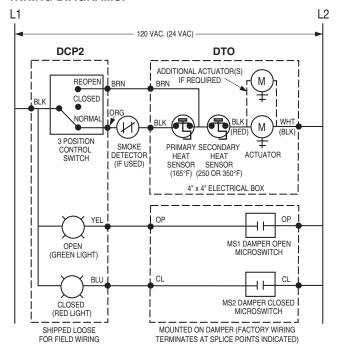
CLOSED: Damper closes and remains closed regardless of any sensor signal. REOPEN: The damper opens and remains open (override position) until the secondary hi-limit sensor signals the damper to close and lock.

The DCP2 is shipped loose for field mounting and wiring either near the damper or in a remote location.

VOLTAGE:

- ☐ 120 VAC
- **2**4 24 VAC/DC
- 230 VAC

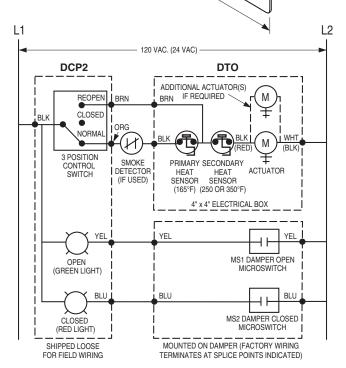
WIRING DIAGRAMS:



DCP2/DTO with Belimo built-in (auxiliary switches) position indicator package

Belimo Actuator Aux. Switch Wiring Connections

| Model Series | Open (OP) | Closed (CL) | | |
|--------------|---------------|-----------------|--|--|
| FSTF | Orange / Gray | Violet / Red | | |
| FSLF / FSAF | Gray / Gray | Violet / Violet | | |
| FSNF / FSAFB | White S4 / S6 | White S1 / S2 | | |



DCP2/DTO with Nailor or Honeywell built-in (actuator auxiliary switches) position indicator package

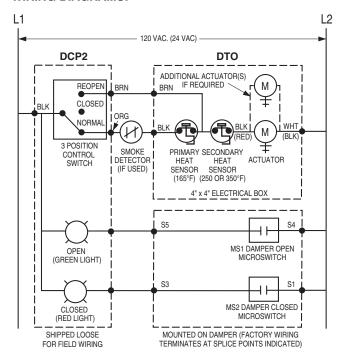
| SCHEDULE TYPE: | Page 1 of 2 | | | | |
|----------------|--------------------------------|----------|------------|-------------|--|
| PROJECT: | Dimensions are in inches (mm). | | | | |
| ENGINEER: | DATE | B SERIES | SUPERSEDES | DRAWING NO. | |
| CONTRACTOR: | 9 - 3 - 20 | FD-ACC | 8 - 8 - 17 | DCP2 | |



DAMPER CONTROL PANEL

FOR USE WITH COMBINATION FIRE/SMOKE DAMPERS WITH DTO DUAL TEMPERATURE OVERRIDE (MLS-400) MODEL: DCP2 KEY SWITCH WITH LIGHTS

WIRING DIAGRAMS:



DCP2/DTO with Siemens GJD Series built-in (actuator auxiliary switches) position indicator package

| SCHEDULE TYPE: | Page 2 of 2 | | | | |
|----------------|--------------------------------|----------|------------|-------------|--|
| PROJECT: | Dimensions are in inches (mm). | | | | |
| ENGINEER: | DATE | B SERIES | SUPERSEDES | DRAWING NO. | |
| CONTRACTOR: | 9 - 3 - 20 | FD-ACC | 8 - 8 - 17 | DCP2 | |