

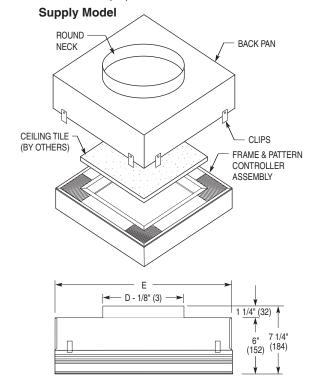
MODULAR FLOWLINE[™] SQUARE CEILING DIFFUSER COMPLIMENTS FLOWLINE[™] LINEAR DIFFUSER SYSTEM 1" (25) SLOT • BOLT SLOT (FINELINE[™]) T-BAR MODEL SERIES: FMB(I)10 AND FMBR10

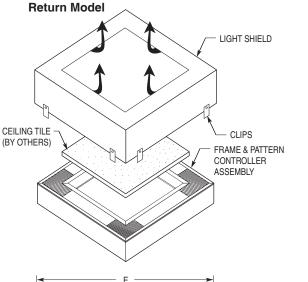
Standard Ceiling Module (CM) Sizes:


Imperial 24" x 24" (610 x 610) • Metric 600 x 600mm

Models:

- **FMB10** Supply 1" (25) Slot Round Neck Uninsulated
- FMBI10 Supply 1" (25) Slot Round Neck Internal Insulation
- **FMBR10** Return 1" (25) Slot







Face View

Δ

Ceiling Tile Cutting Dimensions

Models	Border	Imperial Module	Metric Module		
	Type	24" x 24" (610 x 610)	600 x 600 mm		
FMB(I)10, FMBR10	AG	17 5/8 x 17 5/8 (448 x 448)	438 x 438		

Dimensional Data:

Models	Imperial Module 24 x 24 (610 x 610)				Metric Module 600 x 600 mm			
	Α	В	C	E	Α	В	C	E
FMB(I)10, FMBR10	23 3/8 (594)	17 1/16 (433)	3 5/32 (80)	23 3/8 (594)	584	423	80	584

Standard Round Inlet Sizes (Supply Units): (Nominal D Diameter) 6" (152), 8" (203), 10" (254).

Description:

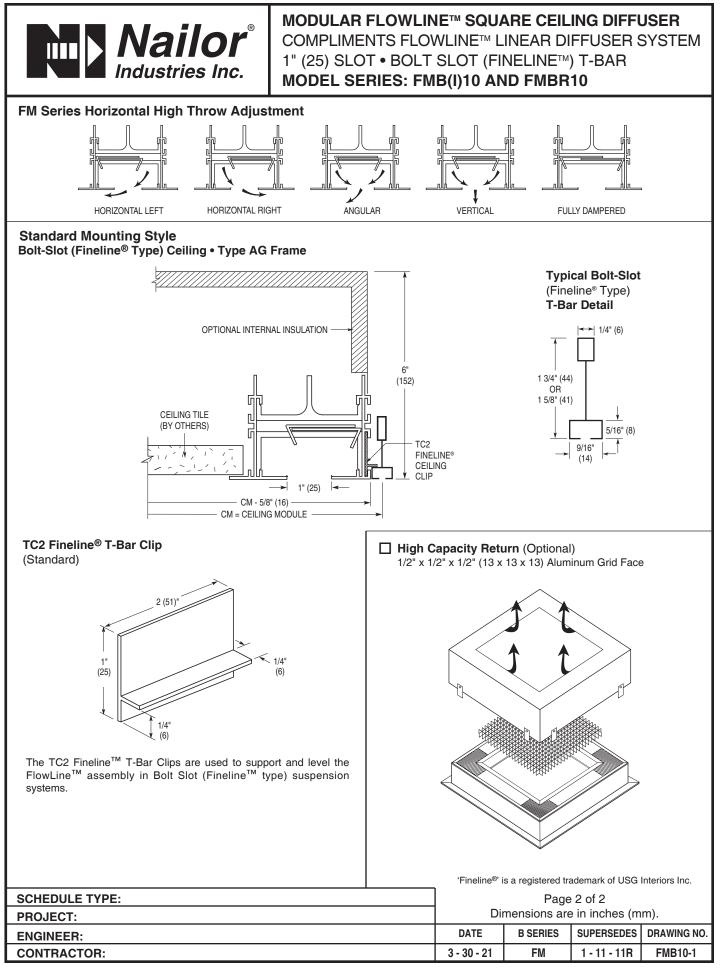
С

1. Extruded aluminum construction with corrosion resistant steel pattern controllers.

Α

- 2. Factory precision welding on all mitered corners.
- 3. Pattern controllers are individually adjustable for horizontal or vertical discharge air patterns.
- 4. Can be field adjusted for one, two, three or four-way blow direction air patterns.
- 5. Adjustable dual pattern controller design permits both dampering and full shut-off without adding blank-offs.
- 6. Supply diffusers have a round neck for flexible or hard duct connection.
- 7. Matching return air units for ductless plenum return applications incorporate a light shield to block out light and prevent see-through.
- 8. Plenum is secured with steel S-clips and is easily removed for installation of a field-cut ceiling tile (by others) into the face of the diffuser.
- 4. Standard finish is AW Appliance White face with black pattern controllers. Other finishes are available.

SCHEDULE TYPE:	Page 1 of 2						
PROJECT:	Dimensions are in inches (mm).						
ENGINEER:	DATE	B SERIES	SUPERSEDES	DRAWING NO.			
CONTRACTOR:	3 - 30 - 21	FM	1 - 11 - 11R	FMB10-1			



Nailor Industries Inc. reserves the right to change any information concerning product or pricing without notice.